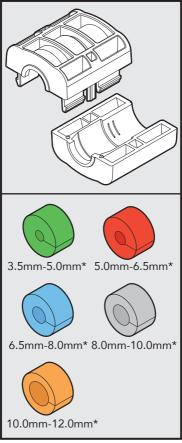
## 18mm

## Divisible Duct Seal Installation Instructions

## Package Contents

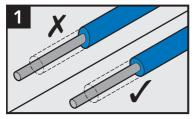


\*Cable Outer Dimensions

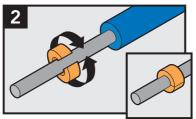


An Orbia Connectivity Solutions business.

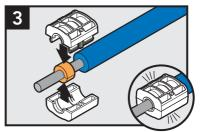
## Installation Instructions



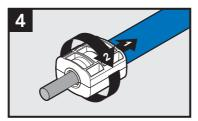
Cut duct straight.



Select required seal and install on cable.



Install cover until it clicks.



Turn connector while pushing towards the duct.