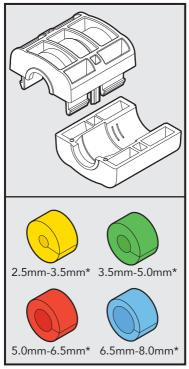


## Divisible Duct Seal Installation Instructions

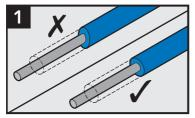
## Package Contents



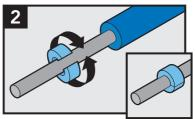
\*Cable Outer Dimensions



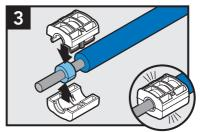
## Installation Instructions



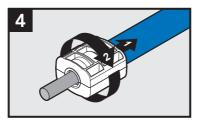
Cut duct straight.



Select required seal and install on cable.



Install cover until it clicks.



Turn connector while pushing towards the duct.